HOW TO REGISTER FOR THE HOME ENERGY EFFICIENCY COURSE

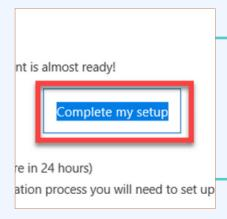


https://energy.ahfc.us/akes

1 Create an account with Apex

Navigate to <u>Apex</u> (the AHFC class registration portal) at https://energy.ahfc.us/akes Click "New User?" and fill in your name and email then click "Submit."



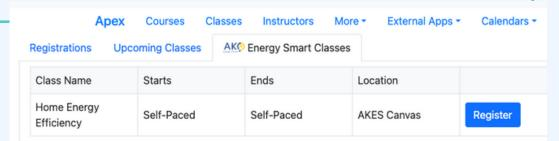


Confirm your email 2

In your confirmation email from AHFC, click on "Complete my setup." You will be prompted to create a password.

Register for class

Login or return to <u>Apex</u> then select the "AK EnergySmart classes" tab. Click "Register" next to "Home Energy Efficiency Course." Complete the registration information and click "Submit."



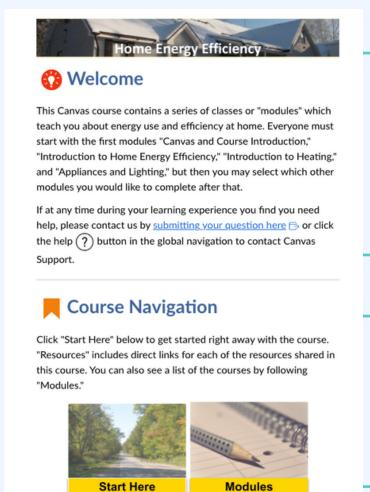


Check email for Canvas invite 4

Check your email for a class invite from Canvas (notifications@instructure.com) and click the "Click here to finish the registration process."

Create a free Canvas account

The link from will prompt you to create an account with Canvas. Parents of some students are probably all too familiar with Canvas from the pandemic! This <u>does</u> require a new account and login even if you've used Canvas before.



Start learning!

Access the class by clicking "Courses" then "Home Energy Efficiency." Read through the welcome and click "Start Here."

Bookmark the class

Bookmark the Canvas course at https://ahfc.instructure.com/ so you can return to it at any time.

https://ahfc.instructure.com/